

**TRANSPORT** 


Very easy to carriage with all the parts closed, to reduce the encumbrance.



**PACKAGING** 

Multilingual flexographed packaging.

|                                    | Art. <b>35125</b>    | Art. <b>3590</b>     | Art. <b>3565</b>      |
|------------------------------------|----------------------|----------------------|-----------------------|
| CUTTING LENGTH                     | 1250 mm              | 900 mm               | 650 mm                |
| MAX TILE SIZE FOR<br>DIAGONAL CUTS | 884x884 mm           | 636x636 mm           | 460x460 mm            |
| CUTTING THICKNESS                  | 4 - 18 mm            |                      |                       |
| CUTTING WHEEL                      | Ø 22 x 6,1 x 4,7 mm  |                      |                       |
| PACKING DIMENSION                  | 1600x300x<br>210 mm  | 1250x300x<br>210 mm  | 1000x300x<br>210 mm   |
| PIECES ON PALLET                   | 20                   | 30                   | 40                    |
| PALLET DIMENSION                   | 720x1750x<br>2250 mm | 900x1250x<br>2250 mm | 1200x1000x<br>2250 mm |
| NET WEIGHT                         | 11,5 Kg              | 9,5 Kg               | 8 Kg                  |

























## SUPER PRO EVO

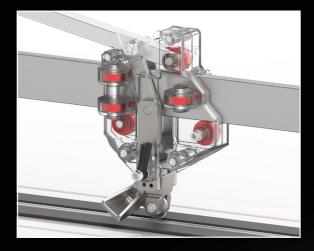
PROFESSIONAL MANUAL TILE CUTTER





**TILE SUPPORT**Made in aluminum with a very visible millimeter scale

**ACCURACY AND LIGHTNESS** 



CARRIAGE
Carriage with 9 ball-bearings, 4 of which are adjustable to assure a perfect sliding and top precision.



WORKING TABLE

In shaped and custioned steel with cutting line in steinless steel.



**DIAGONAL CUTS**Square ruler with direct reading for **diagonal cuts.** 



STRAIGHT CUTS
Square ruler with direct reading for straight cuts.

